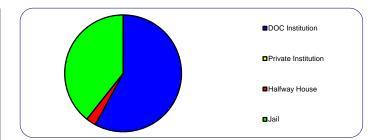


Inmate Profiles

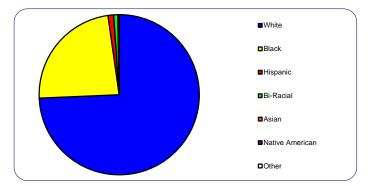
June 15, 2014

DEPARTMENT OF CORRECTIONS Information Technology

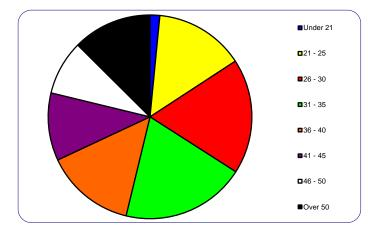
| Facility | | |
|----------------------|--------|-----|
| DOC Institutions | 12,183 | 58% |
| Private Institutions | 0 | 0% |
| Halfway Houses | 575 | 3% |
| Jails | 8,276 | 39% |
| Total | 21,034 | |




| Race | | |
|-----------------|--------|-----|
| White | 15,632 | 74% |
| Black | 4,930 | 23% |
| Hispanic | 239 | 1% |
| Bi-Racial | 172 | 1% |
| Asian | 32 | 0% |
| Native American | 15 | 0% |
| Other | 14 | 0% |



| Age | | |
|-------------|-------|-----|
| Under 21 | 326 | 2% |
| 21 - 25 | 2,996 | 14% |
| 26 - 30 | 3,843 | 18% |
| 31 - 35 | 4,147 | 20% |
| 36 - 40 | 2,999 | 14% |
| 41 - 45 | 2,262 | 11% |
| 46 - 50 | 1,821 | 9% |
| Over 50 | 2,640 | 13% |
| Average Age | 36 | |



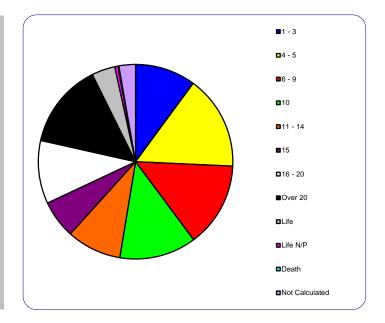
| Gender | | |
|--------|--------|-----|
| Male | 18,676 | 89% |
| Female | 2,358 | 11% |



| Crime | | |
|----------|-------|-----|
| Violent | 7,635 | 36% |
| Sex | 2,331 | 11% |
| Property | 5,328 | 25% |
| Drug | 4,051 | 19% |
| Other | 1,570 | 7% |



| Sentence Length | | |
|---------------------|-------|-----|
| 1 - 3 Years | 2,123 | 10% |
| 4 - 5 Years | 3,288 | 16% |
| 6 - 9 Years | 2,966 | 14% |
| 10 Years | 2,686 | 13% |
| 11 - 14 Years | 1,914 | 9% |
| 15 Years | 1,331 | 6% |
| 16 - 20 Years | 2,206 | 10% |
| Over 20 Years | 2,980 | 14% |
| Life With Parole | 817 | 4% |
| Life Without Parole | 111 | 1% |
| Death | 33 | 0% |
| Not Calculated | 579 | 3% |
| Average Sentence | 14 | |



| Top 10 Counties Of Conviction | | |
|-------------------------------|--------|-----|
| Jefferson | 3,589 | 17% |
| Fayette | 1,222 | 6% |
| Kenton | 822 | 4% |
| McCracken | 680 | 3% |
| Warren | 623 | 3% |
| Hardin | 602 | 3% |
| Campbell | 569 | 3% |
| Daviess | 454 | 2% |
| Boone | 411 | 2% |
| Pulaski | 382 | 2% |
| Other | 11,680 | 56% |

